# PULSAJET<sup>®</sup> MINI LOW FLOW SPRAY SYSTEM

IMPROVE PERFORMANCE & LOWER COSTS WITH PRECISION SPRAY CONTROL



۲

10



Spraying Systems Co.® Experts in Spray Technology



## PRECISE CONTROL FOR EXTRA LOW FLOW SPRAY APPLICATIONS – WITHOUT THE USE OF COMPRESSED AIR!

Accurate spray placement and exceptional spray pattern integrity for very high speed spray applications.

### **SYSTEM OVERVIEW:**

- Maintains optimal spray performance despite varying line speeds
- Provides uniform coverage and constant application rate
- Ensures accurate intermittent spraying
- High-speed capability up to 25,000 cycles per minute
- Flow rates as low as 0.01 gallons per hour (0.04 liters per hour) for a single nozzle system
- Flow rate can be changed almost instantaneously without affecting drop size or spray angle
- Premium UniJet<sup>®</sup> PWMM flat spray tips provide a tapered flat spray pattern for uniform coverage when mounted in a spray header with 5° pattern offset for automatic spray pattern alignment

- A wide range of flow rates are possible from a single nozzle at a single pressure
- For dosing applications, spray time as low as 1 ms can be achieved
- Spray manifolds available for up to 8 PulsaJet Mini nozzles
- Touch screen HMI with diagnostic screens for easy user control and troubleshooting
- Wide range of input and output signals to allow use of a variety of sensors, including trigger sensors, line speed sensors, pressure transducers and more
- Integrates easily with other plant control systems
- Complies with appropriate European Community (CE) standards





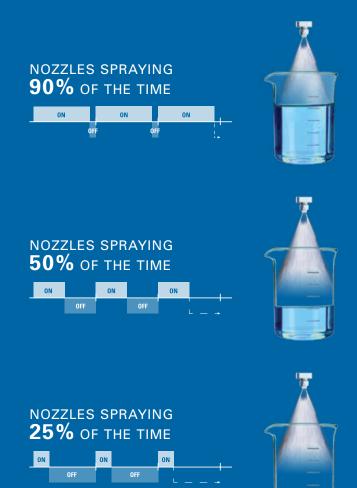
### **BENEFITS**:

- Coating consumption can be reduced
- Reduces product scrap caused by over- or under-application of coatings
- Eliminates the need for costly compressed air and minimizes the misting and overspray problems sometimes associated with air atomizing nozzles
- Reduces maintenance time to clean excess coating from equipment and/or floor due to over-application
- · Improves worker safety by minimizing misting
- Minimizes the need to change spray set-ups between batches – a single nozzle produces a wide flow rate range

## HOW PRECISION SPRAY CONTROL WORKS

Electrically-actuated spray nozzles are turned on and off very quickly to control flow rate. This cycling is so fast that the flow often appears to be constant.

With traditional nozzles, flow rate adjustments require a change in pressure. Changing pressure also changes the nozzle's spray angle/coverage and drop size. With PSC, pressure remains constant enabling flow rate changes without changes in spray performance.

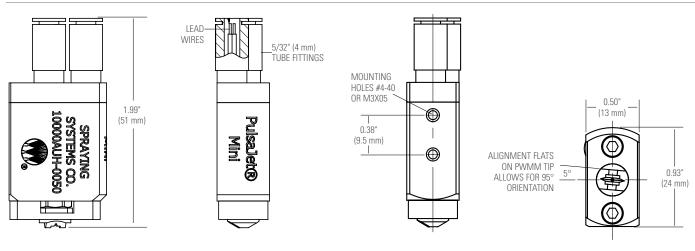






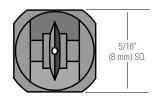
### **SPECIFICATIONS**

### PULSAJET® MINI AUTOMATIC SPRAY NOZZLES



### UNIJET® PWMM SPRAY TIPS

Tip No. TPUPWMM-SS	Marking	Spray Angle at 40 psi (2.75 bar)	Capacity gpm (Ipm) at 40 psi (2.75 bar)
1100025	WG	110°	0.025 (0.095)
1100033	WH	110°	0.033 (0.125)
1100050	WJ	110°	0.050 (0.189)
950025	9G	95°	0.025 (0.095)
950033	9H	95°	0.033 (0.125)
950050	9J	95°	0.050 (0.189)
800025	8G	80°	0.025 (0.095)
800033	8H	80°	0.033 (0.125)
800050	8J	80°	0.050 (0.189)
650025	6G	65°	0.025 (0.095)
650033	6H	65°	0.033 (0.125)
650050	6J	65°	0.050 (0.189)



3/16" (5 mm)

Tip No. TPPWMM-SS	Marking	Spray Angle at 40 psi (2.75 bar)	Capacity gpm (Ipm) at 40 psi (2.75 bar)
000012	OEA	0°	0.012 (0.045)
000019	OFA	0°	0.019 (0.072)
000021	OFB	0°	0.021 (0.080)
000033	OH	0°	0.033 (0.125)
000050	OJ	0°	0.050 (0.189)







North Avenue and Schmale Road, P.O. Box 7900, Wheaton, IL 60187-7901 USA

Tel: 1.800.95.SPRAY Fax: 1.888.95.SPRAY

www.spray.com

Intl. Tel: 1.630.665.5000 Intl. Fax: 1.630.260.0842

9001:2008 14001:2004 CERTIFIED