

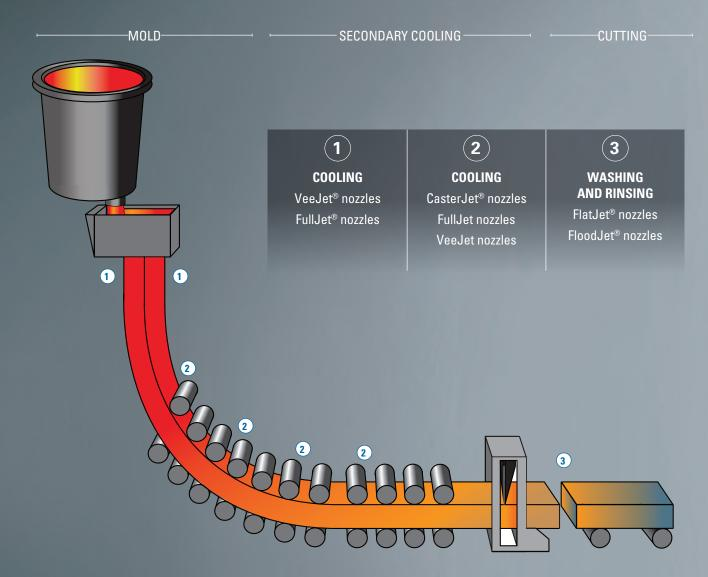
SOLUTIONS FOR CONTINUOUS CASTING

SLAB COOLING • BILLET COOLING BLOOM COOLING • ROLL COOLING THIN SLAB COOLING • WASHING SECONDARY COOLING • RINSING



SECTION TABLE OF CONTENTS

CONTINUOUS CASTING



RELY ON THE INDUSTRY'S HIGHEST QUALITY NOZZLES FOR COOLING STEEL

For consistent, controlled cooling, you'll find the nozzles you need in our full line. Air mist and hydraulic nozzles are available in a wide range of styles, sizes, flow rates, spray angles and spray patterns. If you're running different widths and grades of steel, our CasterJet nozzles can help improve surface quality, reduce air and water consumption and lower maintenance time. For additional cooling and quenching, our FullJet nozzles provide uniform sprays over a wide range of flow rates and pressures. Our technical experts and sales engineers are available around the globe to assist with caster performance evaluation, heat transfer analysis, spray performance testing, special designs to fit on existing equipment and more. **Contact your local steel specialist to learn more**.

CONTINUOUS CASTING TABLE OF CONTENTS

AIR MIST

FLAT SPRAY NOZZLES	OVERVIEW PAGE		MANCE METRIC
50070, 50085, 56780 and 64010 NCJ CasterJet® nozzles	B4 🕨	G4 🕨	G70 🕨
D40208 CasterJet nozzles	B4 ►	G5 🕨	G71 🕨
D41968 and D41936 anti-pulsing CasterJet nozzles	B4 ►	G6 🕨	G72 🕨

FULL CONE NOZZLES

58050 CasterJet nozzles	B5 🕨	G9 ► G75 ►
58160 CasterJet nozzles	B5 🕨	G9 🕨 G75 🕨
D40206 CasterJet nozzles	B5 🕨	G10 G76

RECTANGULAR SPRAY NOZZLES

D41502 CasterJet nozzles	B6 🕨	G14	G80 🕨

IMPINGEMENT COOLING NOZZLES

26010-1/4J nozzles	B6 🕨	G17)	G83 🕨

HYDRAULIC – SPECIALTY COOLING NOZZLES

	OVERVIEW	PERFOR	MANCE
FULL CONE NOZZLES	PAGE	ENGLISH	METRIC
HHCC FullJet [®] nozzles	B8 ►	G11)	G77 🕨
HHX FullJet nozzles	B8 🕨	G12	G78 🕨
P45075 FullJet nozzles	B8 🕨	G13	G79 🕨

RECTANGULAR SPRAY NOZZLES

25381, D41828 and D41539 spray tips	B9 🕨	G15-16 G81-82
2000 i, b mozo and b mooo opray apo		0.0.0

FLAT SPRAY NOZZLES

23530-XT and 58090-XT $VeeJet^{\circledast}$ nozzles	B9 🕨	G7 🕨	G73 🕨
49784-XT VeeJet spray tips	B9 🕨	G8 🕨	G74 🕨
56862 nozzles	B9 🕨	G8 🕨	G74 🕨

HYDRAULIC – STANDARD COOLING NOZZLES

FULL CONE NOZZLES

G, GG, GA and GGA FullJet nozzles	B11)	G48 🕨	G114 🕨
H and HH FullJet nozzles	B11	G48	G114 🕨
VK nozzles	B11	G56 🕨	G122 ►

SQUARE SPRAY NOZZLES

G-SQ, GG-SQ and HH-SQ FullJet nozzles	B13	G60)	G126 🕨
---------------------------------------	-----	------	--------

OVAL SPRAY NOZZLES

G-VL, GG-VL and HH-VL FullJet nozzles	B13	G62 🕨	G128 🕨
---------------------------------------	-----	-------	--------

VANELESS NOZZLES

B13▶ G57▶ G123▶ GANV and GGANV FullJet nozzles

MORE FULL CONE NOZZLES: SEE SECTIONS C AND E

MORE FLAT SPRAY NOZZLES: SEE SECTIONS C AND D



W SECTION TABLE OF CONTENTS

CONTINUOUS CASTING

AIR MIST: FLAT SPRAY

OVERVIEW: CASTERJET[®] FLAT SPRAY NOZZLES

- Specifically designed for highly efficient secondary cooling in the caster
- High heat transfer rates achieved using patented atomization technology to reduce compressed air consumption and lower costs
- Large variety of nozzle configurations to accommodate most space and access requirements
- Wide range of stable spray patterns for controlled zone cooling
- Fine drops evaporate quickly and reduce water build-up under rolls
- Easy tip and tube replacement to minimize downtime when breakouts occur

56780 NCJ CasterJet body

CASTERJET NOZZLE OPTIONS

50070/50085/56780 NCJ CasterJet nozzles

- Unique mixing process provides uniform spray distribution and even cooling using less water and up to 25% less compressed air. Existing caster lines may be able to turn off some compressors and new lines may require fewer compressors
- Turndown ratio of 25:1 allows flow to be reduced using water pressures as low as 5 psi (.3 bar) without a loss in performance to accommodate a wide range of steel types and allows
- Large free passages allow contaminants to pass through the nozzle
- Ideal for slab and thin slab cooling

64010 compact CasterJet nozzles

- Design, performance and benefits comparable to 50070/50085/56780 CasterJet nozzles
- Produces a consistent, uniform drop size distribution across the spray pattern
- Large free passages reduce the risk of clogging
- Ideal for slab cooling in continuous casters with limited frame space or small roll gaps

D40208 block-style CasterJet nozzles

- Compact design permits installation close to slab; spray distance is reduced and cooling efficiency improved
- · Positive alignment of spray tip reduces installation errors
- Clog-resistant design
- Ideal for slab cooling

D41968/D41936 anti-pulsing CasterJet nozzles

- Anti-pulsing feature provides constant flow and high heat transfer rates even at low operating pressures
- Uniform water distribution over the entire slab width
- Vertical plate connection simplifies maintenance
- Ideal for slab and beam blank continuous casting



NCJ CasterJet exploded view

NCJ CasterJet assembly





AIR MIST: FULL CONE / RECTANGULAR / IMPINGEMENT

CONTINUOUS CASTING

OVERVIEW: FULL CONE, RECTANGULAR AND IMPINGEMENT COOLING NOZZLES

- CasterJet[®] nozzles
- Uniform, stable flows that are unaffected by pressure changes
- Low flow operation reduces water use
- Large, open flow passages allow contaminants to pass through the nozzles

- D41502 nozzles provide a rectangular spray pattern with large coverage area
- 26010-1/4J nozzles provide softer, impingement-type cooling

FULL CONE, RECTANGULAR AND IMPINGEMENT COOLING NOZZLE OPTIONS

58050 CasterJet nozzles

- Similar design to 50070/50080 CasterJet nozzles with a full cone spray
- Ideal for billet, bloom and pipe continuous casting
- Removable inlets enable quick and easy replacement
- Detachable extension tube allows fast tube and tip replacement

58160 block-style CasterJet nozzles

- Same design as 58050 with a full cone spray in a compact package for areas with minimal space
- Back of nozzle includes 0-ring grooves and a threaded or through-hole for mounting
- Available with inlets drilled into the block or threaded inlets for easy cleaning
- Ideal for billet, bloom and pipe continuous casting

D40206 block-style CasterJet nozzles

- Fine droplets in round full cone spray pattern provide effective cooling
- Compact design allows use in areas with limited space
- Ideal for bloom, billet and round continuous casting





AIR MIST: FULL CONE / RECTANGULAR / IMPINGEMENT

FULL CONE, RECTANGULAR AND IMPINGEMENT COOLING NOZZLE OPTIONS

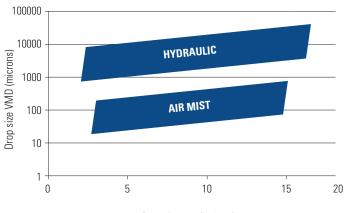
D41502 block-style CasterJet® nozzles

- Use in areas with limited space
- Large rectangular spray coverage
- Reduce use of air and water
- Designed for use in areas with limited space; can be positioned lengthwise as needed
- Ideal for bloom, billet, beam blank and round continuous casting

26010-1/4J impingement style nozzles

- Provides softer cooling similar to cooling achieved with hydraulic nozzles
- Rings on air cap give visual identification of performance rating to facilitate installation and change out
- Often used in facilities running a small number of steel grades
- Ideal for billet and bloom cooling

Drop Size Comparison Between Hydraulic and Air Mist Nozzles

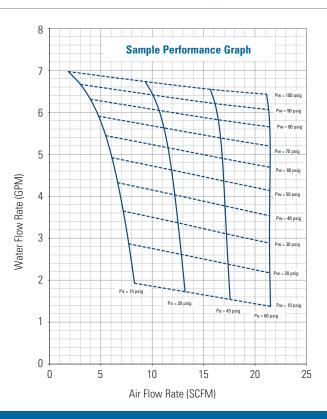


Spray Density (kg/m2s)

PLACING YOUR ORDER

Call your local steel specialist for application assistance or to place an order.





AIR MIST

AIR MIST NOZZLE QUICK REFERENCE GUIDE

	о. т		Size	Air Pressure = Water Pressure	= 45 psi (3 bar) = 100 psi (7 bar)
Model	Spray Type	Spray Angle	0126	Water Flow gpm (Ipm)	Air Flow scfm (Nm³/h)
50070/56780 NCJ CasterJet®	Flat	60° to 135°	2.0 - 6.5	2.0 to 6.5 (7.6 to 24.6)	5.2 to 15.5 (8.4 to 25.0)
50085 NCJ CasterJet	Flat	60° to 135°	8.0 - 12.0	8.0 to 12.0 (30.3 to 45.4)	18.0 to 23.0 (28.9 to 36.9)
64010 compact CasterJet	Flat	60° to 135°	2.0 - 7.0	2.0 to 7.0 (7.6 to 26.5)	5.2 to 16.3 (8.4 to 26.2)
D40208 block-style CasterJet	Flat	30° to 140°	480 - 850	1.3 to 10.3 (4.8 to 39.0)	1.6 to 8.0 (2.6 to 12.8)
D41968/D41936 anti-pulsing CasterJet	Flat	40° to 120°	0.7 - 8.0	0.8 to 6.9 (2.9 to 26.0)	0.8 to 5.9 (1.3 to 9.5)
58050 CasterJet	Full cone	45°, 60°, 90°	075 - 090	0.4 to 0.9 (1.5 to 3.4)	2.4 to 3.8 (3.9 to 6.1)
58160 block-style CasterJet	Full cone	45°, 60°, 90°	075 - 210	0.7 to 2.1 (2.6 to 7.9)	4.7 to 10 (7.5 to 16.0)
D40206 block-style CasterJet	Full cone	60° to 90°	400 - 640	0.6 to 3.8 (2.1 to 14.2)	3.7 to 8.4 (5.9 to 13.5)
D41502 CasterJet	Rectangular	70° to 120°	450 - 610	0.8 to 3.2 (2.9 to 12.0)	3.2 to 5.2 (5.1 to 8.4)
26010-1/4J impingement cooling	Flat	90° to 120°	0 - 5	0.5 to 2.8 (1.9 to 10.6)	3.0 to 10.5 (5.1 to 17.82)

NOTE: Nozzle sizing and performance depends on machine size and requirements. For more detailed information or assistance with CasterJet products, contact your local steel specialist.

PLACING YOUR ORDER

Call your local steel specialist for application assistance or to place an order.



HYDRAULIC: SPECIALTY COOLING, FULL CONE

OVERVIEW: SPECIALTY COOLING FULLJET® FULL CONE NOZZLES

- Designed specifically for demanding conditions in steel mills. Staked-in vane design won't loosen during caster operation
- More uniform distribution across the entire spray pattern than other full cone nozzles to ensure consistent and controlled cooling
- Spray angle is unaffected by changes in operating pressure allowing for wider variations in casting speeds
- Use different HHCC nozzle sizes to obtain the needed mass water flux; a nominal flow rate increase of 25% at every size increment simplifies flow layout for each segment
- Low profile design is suitable for use on risers in billet casters
- Hex body allows the use of standard sockets for easy installation and removal
- Ideal for use in mini mills and on high-speed continuous casting machines



SPECIALTY COOLING FULLJET NOZZLE OPTIONS

*The light intensity in the spray is directly proportional to the volume of liquid. Red is the highest light intensity, which is the heaviest volume in the spray. Black is the lowest or no light intensity.

SPECIALTY COOLING FULLJET NOZZLE QUICK REFERENCE GUIDE

Model	Connection/Type	Connection Size (in.)	Flow Rate Range gpm (lpm)	Spray Angle	Materials
ннсс	М	1/8 to 1/2 NPT	0.65 to 9.4 (2.5 to 35.6)	68° to 74°	Brass, 303 stainless steel
ннх	М	1/4 to 3/8 NPT	0.36 to 7.8 (1.6 to 6.2)	45° to 90°	Brass, 303 stainless steel
P45075	F	1/4 to 3/8 BSPP	0.42 to 5.6 (1.6 to 22)	45° to 120°	Brass, 303 stainless steel

F = female thread; M = male thread.

PLACING YOUR ORDER

Call your local steel specialist for application assistance or to place an order.



HYDRAULIC: SPECIALTY COOLING, RECTANGULAR AND FLAT SPRAY

CONTINUOUS CASTING

OVERVIEW: SPECIALTY COOLING RECTANGULAR AND FLAT SPRAY NOZZLES

- Designed specifically for demanding conditions in steel mills; ideal for slab casting
- 25381 spray tips produce a thick, rectangular, uniform pattern and feature a smaller orifice to minimize fluttering and maximize cooling efficiency. Widely used in upper section cooling in slab, billet and bloom casting
- New D41828 spray tips provide similar performance to 25381 spray tips but feature a design optimized for efficient heat transfer

- D41539 rectangular spray tips are ideal for cooling billets and blooms
- VeeJet[®] XT flat spray nozzles produce an extra-thick spray with a transverse spray angle of 20° and 30° for use with different shapes
- 49784 dovetail spray tips are ideal for roll cooling operations where alignment is critical
- 56862 cross spray nozzles produce an extra heavy edge pattern; ideal for cooling two rolls in a caster with a single nozzle

SPECIALTY COOLING RECTANGULAR AND VEEJET FLAT SPRAY NOZZLE OPTIONS



*The light intensity in the spray is directly proportional to the volume of liquid. Red is the highest light intensity, which is the heaviest volume in the spray. Black is the lowest or no light intensity.

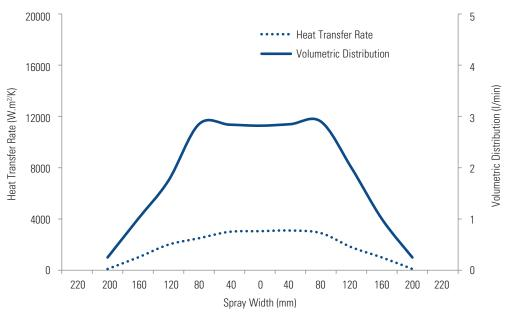


SPECIALTY COOLING RECTANGULAR AND VEEJET® FLAT SPRAY NOZZLE QUICK REFERENCE GUIDE

Model	Connection/Type	Connection Size (in.)	Flow Rate Range gpm (lpm)	Materials
25381/D41828	Dovetail tip; threaded and weld body options	NA	0.44 to 20.1 (1.7 to 76.1)	Brass, 303 stainless steel
D41539	Special	1.34	1.1 to 9.1 (3.6 to 34)	Brass
23530-XT	М	3/8	0.8 to 4.5 (3.5 to 14.7)	Brass, 303 stainless steel
58090-XT	М	1/4 to 3/8	1.0 to 8.9 (4.7 to 28.3)	Brass, 303 stainless steel
49784-XT	Dovetail tip; threaded and weld body options	NA	1.4 to 21.9 (6.4 to 81)	Brass, 303 stainless steel
56862	М	1/2	1.1 to 4.8 (4.7 to 14.8)	303 stainless steel

F = female thread; M = male thread.





PLACING YOUR ORDER

Call your local steel specialist for application assistance or to place an order.

HYDRAULIC: STANDARD COOLING, FULL CONE/SQUARE/OVAL/VANELESS

CONTINUOUS CASTING

OVERVIEW: FULL CONE FULLJET[®] NOZZLES

G and H FullJet nozzles:

- Solid cone-shaped spray pattern with round impact area
- Unique vane design minimizes turbulence and ensures uniform cooling
- · Large, unobstructed flow passages minimize clogging
- G, GG, GA and GGA models provide uniform spray distribution from .10 to 13.9 gpm (.38 to 52 lpm) at operating pressures up to 300 psi (20 bar); spray angles from 43° to 94°
- H and HH models provide uniform spray distribution from .10 to 49 gpm (.38 to 183 lpm) at operating pressure up to 300 psi; spray angles from 46° to 94°
- Ideal for cooling billets, blooms and narrow side slab castings

VK FullJet nozzles:

- Solid cone-shaped spray pattern with round impact area
- Uniform spray distribution from .16 to 26.5 gpm (.5 to 89.1 lpm) at operating pressures up to 300 psi (20 bar); spray angles from 45° to 120°
- Ideal for slab cooling

FULL CONE FULLJET NOZZLE OPTIONS



G 1/8" to 1/2" female conn. Removable cap and vane



GG 1/8" to 1/2" male conn. Removable cap and vane



1/8" to 1/2" female conn. Angle-type Removable cap and vane



GGA 1/8" to 1/2" male conn. Angle-type Removable cap and vane



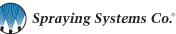


HH 1/8" to 1" male conn. One-piece body



3/8" to 3/4" male conn. One-piece body





FULL CONE FULLJET® NOZZLE QUICK REFERENCE GUIDE

Model	Connection/Type	Connection Size (in.)	Materials	
G	F	1/8 to 1/2	Brass, mild steel, 303 stainless steel,	
GG	М	1/8 to 1/2	316 stainless steel, polyvinyl chloride	
GA	F, angle-type	1/8 to 1/2	Brass, mild steel, 303 stainless steel	
GGA	M, angle-type	1/8 to 1/2		
н	F	3/4 to 1	Brass, mild steel, 303 stainless steel,	
нн	М	1/8 to 1	316 stainless steel, polyvinyl chloride	
VK	М	3/8 to 3/4 BSPP	Brass, 316 stainless steel, 303 stainless steel	
VK	F	3/8 BSPP	Brass, 316 stainless steel, 303 stainless steel	

F = female thread; M = male thread.

PLACING YOUR ORDER

Call your local steel specialist for application assistance or to place an order.

HYDRAULIC: STANDARD COOLING, FULL CONE/SQUARE/OVAL/VANELESS

CONTINUOUS CASTING

OVERVIEW: SQUARE, OVAL AND VANELESS FULLJET[®] NOZZLES

G-SQ, GG-SQ, HH-SQ FullJet nozzles:

- Full cone square spray pattern
- Uniform spray distribution from .26 to 37 gpm (1.1 to 140 lpm) at operating pressures up to 150 psi (10 bar); spray angles from 40° to 82°
- Ideal for cooling slabs, billets, and blooms in the upper section after the mold

G-VL, GG-VL and HH-VL FullJet nozzles:

- Full cone oval spray pattern; length is approximately twice its width
- Uniform spray distribution from .59 to 3.2 gpm (2.2 to 11.9 lpm) at operating pressures up to 150 psi (10 bar); spray angles: 80° by 45° to 106° by 64°
- Ideal for cooling slabs, billets, and blooms in the upper section after the mold

GANV and GGANV FullJet nozzles:

- Full cone round spray pattern
- No vane for unrestricted flow coarse spray is projected at 90° from axis at the inlet
- Uniform spray distribution from .35 to 23 gpm (1.4 to 87 lpm) at operating pressures up to 100 psi (7 bar); spray angles: 68° to 95°
- Ideal for use in cooling applications where clogging is a concern

SQUARE, OVAL AND VANELESS FULLJET NOZZLE OPTIONS



G-SQ 1/8" to 1/2" female conn. Removable cap and vane



GG-SQ 1/8" to 1/2" male conn. Removable cap and vane



HH-SO 1/8" to 1" male conn. One-piece body



G-VL 3/8" female conn. Removable cap and vane





SQUARE, OVAL AND VANELESS FULLJET® NOZZLE QUICK REFERENCE GUIDE

Model	Connection/Type	Connection Size (in.)	Materials
G-SQ	F	1/8 to 1/4	Brass, mild steel, 303 stainless steel, 316 stainless steel
GG-SQ	М	1/8 to 1/4	Brass, mild steel, 303 stainless steel, 316 stainless steel
HH-SQ	М	1/8 to 1	Brass, mild steel, 303 stainless steel, 316 stainless steel, polyvinyl chloride
G-VL	F	3/8	Brass, 303 stainless steel
GG-VL	М	3/8	Brass, 303 stainless steel
HH-VL	М	1/2	Brass, 303 stainless steel
GANV	F	1/4 to 1/2	Brass, 303 stainless steel
GGANV	М	1/4 to 1/2	Brass, 303 stainless steel

F = female thread; M = male thread.

PLACING YOUR ORDER

Call your local steel specialist for application assistance or to place an order.